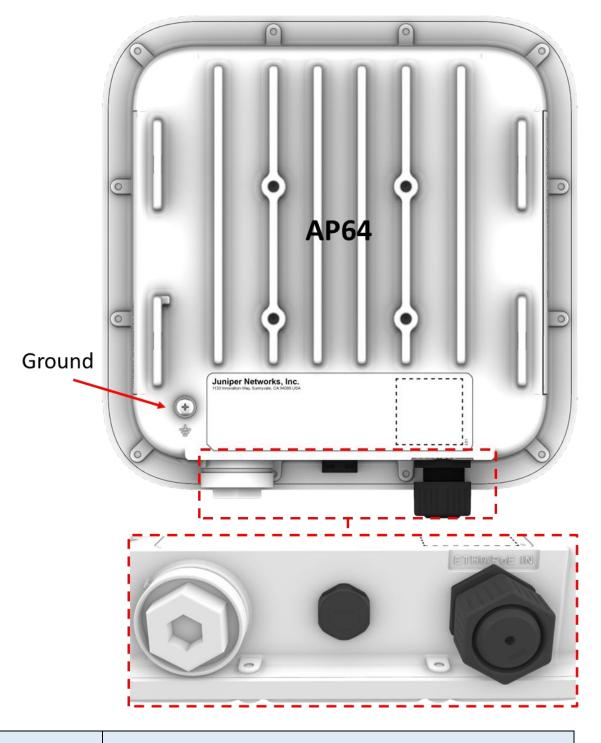


AP64 Hardware Installation Guide

Overview

The AP64 contains three IEEE 802.11ax radios that deliver 2x2 MIMO with two spatial streams when operating in multi-user (MU) or single-user (SU) mode. The AP64 can operate simultaneously in the 6GHz band, 5GHz band, and 2.4GHz band or two bands and a dedicated tri-band scan radio.

I/O ports



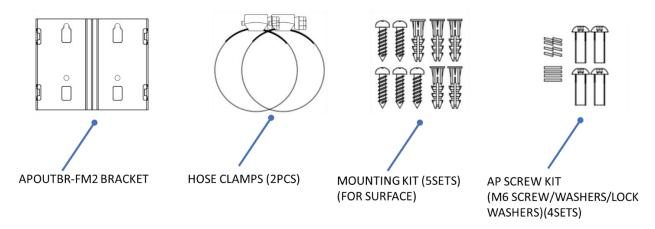
ETHO/PoE IN

100/1000/2500BASE-T RJ45 interface that supports 802.3at/802.3bt PoE PD

Ground should be connected to Earth ground using wire that is 8AWG or larger diameter.

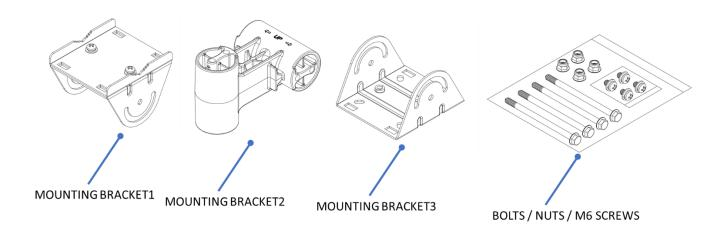
AP64 Mounting Flush Mount Bracket

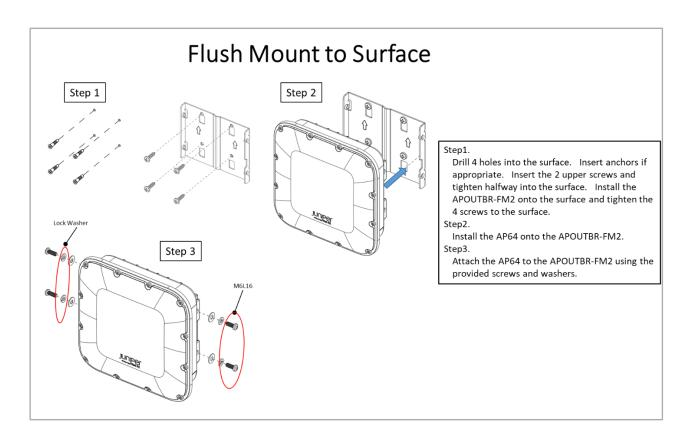
APOUTBR-FM2 Mounting kit

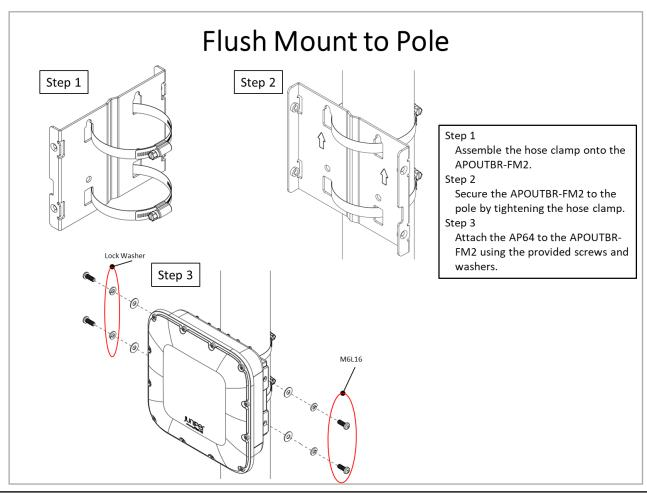


Articulating Mount Bracket

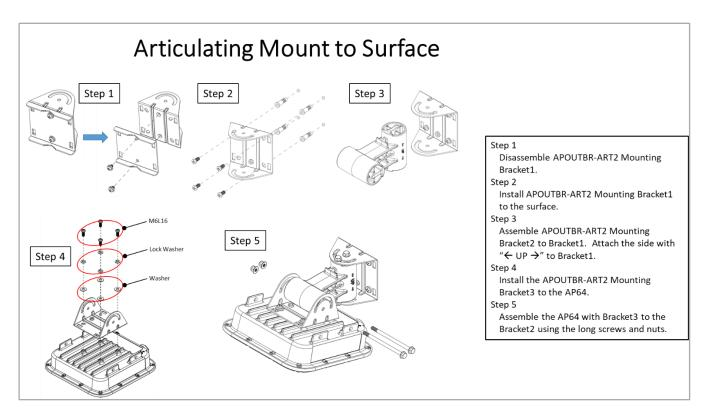
APOUTBR-ART2 Mounting kit

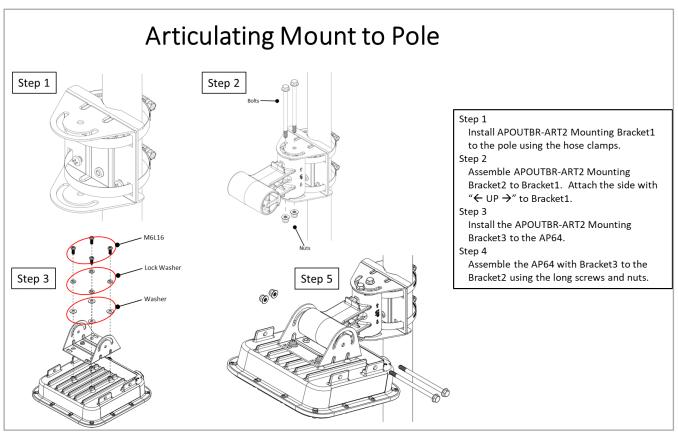




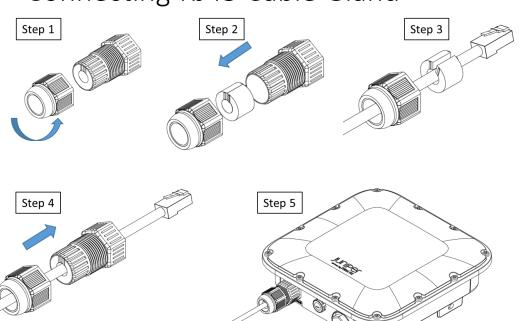


/ Juniper Business Use Only





Connecting RJ45 Cable Gland



Step1.

Disassemble cable gland Step2.

Remove the blue seal from the cable gland. Select the proper seal:
Blue seal diameter is 7mm - 9.5mm
Red seal diameter is 5.5mm - 7mm

Open the seal, squeeze where you see the 2 lines, and insert the Ethernet cable thru the nut and seal Step4.

Push Ethernet cable thru the gland. Push the seal into the gland and loosely tighten the nut

Step5.

Connect the RJ45, tighten the cable gland to the AP64 meeting a torque spec of 10-12kg-cm, and fully tighten the nut to the cable gland meeting a torque spec of 7-10kg-cm

Technical Specifications:

Feature	Description		
Power options	802.3at/802.3bt PoE		
Dimensions	215mm x 215mm x 64mm (8.46in x 8.46in x 2.52in)		
Weight	AP64: 1.50 kg (3.31 lbs)		
Operating temperature	AP64: -40° to 65° C without solar loading AP64: -40° to 55° C with solar loading		
Operating humidity	10% to 90% maximum relative humidity, non-condensing		
Operating altitude	3,048m (10,000 ft)		
Electromagnetic emissions	FCC Part 15 Class B		
I/O	1 - 100/1000/2500BASE-T auto-sensing RJ-45 with PoE		
RF	2.4GHz or 6GHz - 2x2:2SS 802.11ax MU-MIMO & SU-MIMO 5GHz - 2x2:2SS 802.11ax MU-MIMO & SU-MIMO 1x1: 1SS 802.11ax 2.4GHz/5GHz/6GHz scan 2.4GHz BLE with Antenna Zigbee: 802.15.4 Thread: 802.15.4		
Maximum PHY rate	Total maximum PHY rate – 3600 Mbps 6GHz – 2400 Mbps 5GHz – 1200 Mbps 2.4GHz – 600 Mbps		
Indicators	Multi-color status LED		
Safety standards	CSA 62368-1 CAN/CSA-C22.2 No. 62368-1-19 ICES-003:2020 Issue 7, Class B (Canada)		

Warranty Information

The AP64 family of Access Points comes with a one-year limited warranty.

Included in the box:

- 1. AP64
- 2. APOUTBR-FM2
- 3. RJ45 cable gland

Ordering Information:

Access Points:

AP64-US	802.11ax WiFi6E 2+2+2 AP – Internal Antenna for the US Regulatory domain
AP64-WW	802.11ax WiFi6E 2+2+2 AP – Internal Antenna for the WW Regulatory domain

Mounting bracket included in the box:

APOUTBR-FM2	Flush mount bracket for AP

Optional accessory bracket:

APOUTBR-ART2	Articulating mount for AP

Power Supply options:

802.3at or 802.3bt PoE power

Regulatory Compliance Information:
If you need further assistance with purchasing the power source, please contact Juniper Networks, Inc.

FCC Requirement for Operation in the United States of America:

FCC Part 15.247, 15.407, 15.107, and 15.109

FCC Guideline for Human Exposure

This equipment complies with FCC radiation exposure limits set forth for an uncontrolled environment. This equipment should be installed and operated with minimum distance between the radiator & your body; AP64 – 20cm

This device complies with Part 15 of the FCC Rules. Operation is subject to the following two conditions: (1) This device may not cause harmful interference, and (2) this device must accept any interference received, including interference that may cause undesired operation.

This equipment has been tested and found to comply with the limits for a Class B digital device, pursuant to Part 15 of the FCC Rules. These limits are designed to provide reasonable protection against harmful interference in a residential installation. This equipment generates, uses and can radiate radio frequency energy and, if not installed and used in accordance with the instructions, may cause harmful interference to radio communications. However, there is no guarantee that interference will not occur in a particular installation. If this equipment does cause harmful interference to radio or television reception, which can be determined by turning the equipment off and on, the user is encouraged to try to correct the interference by one of the following measures:

- Reorient or relocate the receiving antenna.
- Increase the separation between the equipment and receiver.
- Connect the equipment into an outlet on a circuit different from that to which the receiver is connected.
- Consult the dealer or an experienced radio/TV technician for help.

FCC Caution

- Any changes or modifications not expressly approved by the party responsible for compliance could void the user's authority to operate this equipment.
- This transmitter must not be co-located or operating in conjunction with any other antenna or transmitter.
- The 5.925 ~ 7.125GHz operation of this device is prohibited on oil platforms, cars, trains, boats, and aircraft, except that operation of this device is permitted in large aircraft while flying above 10,000 feet.
- Operation of transmitters in the 5.925-7.125 GHz band is prohibited for control of or Communications with unmanned aircraft systems.

Industry Canada

This device contains license-exempt transmitter(s)/receiver(s) that comply with Innovation, Science and Economic Development Canada's license-exempt RSS(s). Operation is subject to the following two conditions: (1) This device may not cause harmful interference, and (2) this device must accept any interference received, including interference that may cause undesired operation.

Cet appareil contient des émetteurs / récepteurs exempts de licence qui sont conformes au (x) RSS (s) exemptés de licence d'Innovation, Sciences et Développement économique Canada. L'opération est soumise aux deux conditions suivantes: (1) le dispositif ne doit pas produire de brouillage préjudiciable, et (2) ce dispositif doit accepter tout brouillage reçu, y compris un brouillage susceptible de provoquer un fonctionnement indésirable.

IC Caution

- (i) The maximum antenna gain permitted for devices in the bands 5250-5350 MHz and 5470-5725 MHz shall be such that the equipment still complies with the e.i.r.p. limit;
- (ii) The maximum antenna gain permitted for devices in the band 5725-5850 MHz shall be such that the equipment still complies with the e.i.r.p. limits specified for point-to-point and non-point-to-point operation as appropriate; and
- (iii) Operation on oil platforms, cars, trains, boats and aircraft shall be prohibited except for on large aircraft flying above 10,000 ft.
- (iv) Devices shall not be used for control of or communications with unmanned aircraft systems.
- (v) The device for operation in the band 5150-5250 MHz is only for indoor use to reduce the potential for harmful interference to co-channel mobile satellite systems.
- (vi) The transmitter module may not be co-located with any other transmitter or antenna.

Avertissement

- (i) le gain maximal d'antenne permis pour les dispositifs utilisant les bandes de 5250 à 5 350 MHz et de 5470 à 5725 MHz doit être conforme à la limite de la p.i.r.e;
- (ii) le gain maximal d'antenne permis (pour les dispositifs utilisant la bande de 5 725 à 5 850 MHz) doit être conforme à la limite de la p.i.r.e. spécifiée pour l'exploitation point à point et l'exploitation non point à point, selon le cas;
- (iii) Utilisation interdite à bord de plateformes de forage pétrolier, de voitures, de trains, de bateaux et d'aéronefs, sauf à bord d'un gros aéronef volant à plus de 10 000 pieds d'altitude.
- (iv) Les dispositifs ne doivent pas être utilisés pour commander des systèmes d'aéronef sans pilote ni pour communiquer avec de tels systèmes.

(v) Les dispositifs fonctionnant dans la bande 5150-5250 MHz sont réservés uniquement pour une utilisation à l'intérieur afin de réduire les risques de brouillage préjudiciable aux systèmes de satellites mobiles utilisant les mêmes canaux.
 (vi) Le module émetteur peut ne pas être coïmplanté avec un autre émetteur ou antenne.

Radiation Exposure Statement:

This equipment complies with IC RSS-102 radiation exposure limits set forth for an uncontrolled environment. This equipment should be installed and operated with minimum distance 20cm (AP64) between the radiator & your body.

Cet équipement est conforme aux limites d'exposition aux rayonnements IC établies pour un environnement non contrôlé. Cet équipement doit être installé et utilisé avec un minimum de 20cm (AP64) de distance entre la source de rayonnement et votre corps.



Hereby, Juniper Networks, Inc. declares that the radio equipment type (AP64) is in compliance with Directive 2014/53/EU.

The full text of the EU declaration of conformity is available at the following: https://www.mist.com/support/

The frequency and maximum transmitted Power in EU:

Bluetooth/Thread/Zigbee:

Frequency range (MHz)	Maximum EIRP in EU (dBm)
2400 - 2483.5	8.45

WLAN:

Frequency range (MHz)	Maximum EIRP in EU (dBm)
2400 - 2483.5	19.97
5150 - 5250	22.97
5250 - 5350	22.97
5500 - 5700	29.96
5745 - 5825	13.97
5945 - 6425	22.97

This equipment complies with EU radiation exposure limits set forth for an uncontrolled environment. This equipment should be installed and operated with minimum distance 20cm between the radiator & your body.

The product is for use by authorized professionals and in environments where the product has been assessed for safe and compliant operation. The installer is responsible for ensuring that the equipment meets all local safety requirements for the installed location.

For products not certified for use in Hazardous Locations, the equipment is not suitable for use in explosive environments, in the presence of flammable liquids, near explosives, or in areas where blasting is occurring.

The device is restricted to indoor use only when operating in 5150 to 5350 MHz and 5945 to 6425MHz frequency ranges.

AT	BE	BG	CZ	DK	EE	FR	DE	IS
ΙE	ΙΤ	EL	ES	CY	LV	LI	LT	LU
HU	MT	NL	NO	PL	PT	RO	SI	SK
TR	FI	SE	CH	HR	UK(NI)		

UK

Hereby, Juniper Networks, Inc. declares that the radio equipment type (AP64) is in compliance with Radio Equipment Regulations 2017.

The full text of the UK declaration of conformity is available at the following: https://www.mist.com/support/

The frequency and maximum transmitted Power in UK:

Bluetooth:

Frequency range (MHz)	Maximum EIRP in UK (dBm)
2400 - 2483.5	8.45

WLAN:

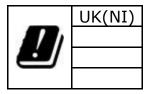
Frequency range (MHz)	Maximum EIRP in UK (dBm)
2400 - 2483.5	19.97
5150 - 5250	22.96
5250 - 5350	22.96
5500 - 5700	29.74
5745 - 5825	22.98
5925 - 6425	22.97

This equipment complies with UK radiation exposure limits set forth for an uncontrolled environment. This equipment should be installed and operated with minimum distance 20cm between the radiator & your body.

The product is for use by authorized professionals and in environments where the product has been assessed for safe and compliant operation. The installer is responsible for ensuring that the equipment meets all local safety requirements for the installed location.

For products not certified for use in Hazardous Locations, the equipment is not suitable for use in explosive environments, in the presence of flammable liquids, near explosives, or in areas where blasting is occurring.

The device is restricted to indoor use only when operating in 5150 to 5350 MHz and 5945 to 6425MHz frequency ranges.



Japan

AP64 Access Point is restricted to indoor use only when operating in 5150-5350MHz and 5925 to 6425MHz frequency ranges.

この装置は、クラスB機器です。この装置は、住宅環境で使用することを目的としていますが、この装置がラジオやテレビジョン受信機に近接して使用されると、受信障害を引き起こすことがあります。

取扱説明書に従って正しい取り扱いをして下さい。

VCCI-B

Taiwan

NCC 低功率射頻器材技術規範(LP0002)警語

取得審驗證明之低功率射頻器材,非經核准,公司、商號或使 用者均不得擅自變更頻率、加大功率或變更原設計之特性及功能。低功率射 頻器材之使用不得影響飛航安全及干擾合法通信;經發現有干擾現象時,應 立即停用,並改善至無干擾時方得繼續使用。前述合法通信,指依電信管理 法規定作業之無線電通信。低功率射頻器材須忍受合法通信或工業、科學及 醫療用電波輻射性電機設備之干擾。應避免影響附近雷達系統之操作。